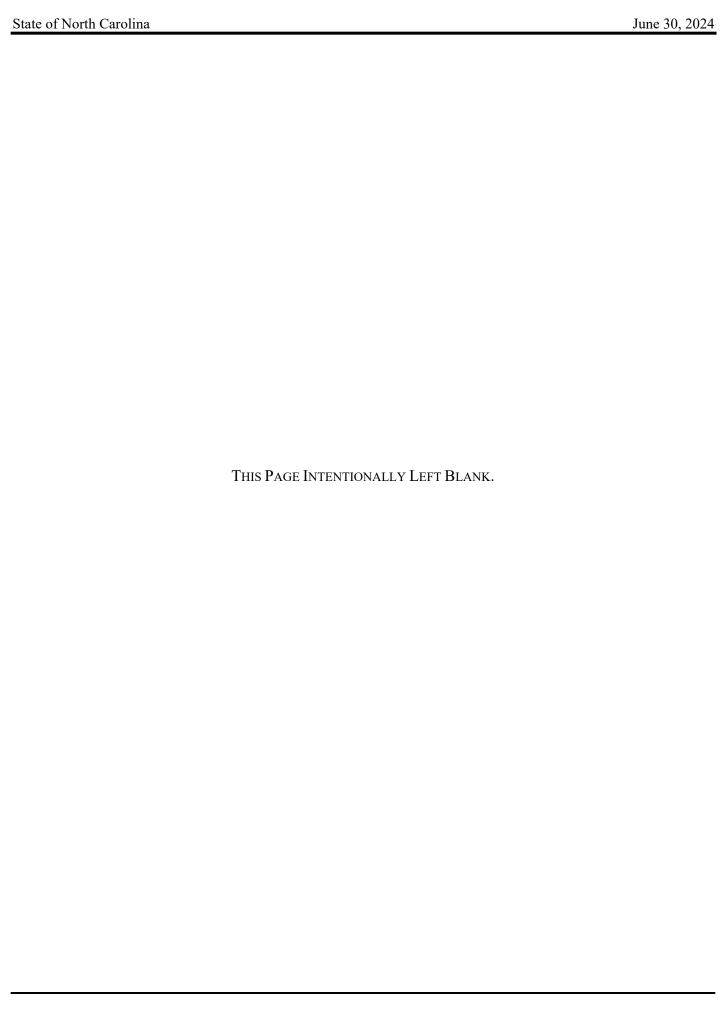



FIDUCIARY FUNDS





PRIVATE PURPOSE TRUST FUNDS

Private purpose trust funds account for and report resources held in trust in which the principal and income benefit individuals, private organizations, or other governments.

The following activities are included in the private purpose trust funds:

Deposits of Insurance Carriers Fund Administrative Office of the Courts Trust Fund

COMBINING STATEMENT OF FIDUCIARY NET POSITION PRIVATE PURPOSE TRUST FUNDS

June 30, 2024 *Exhibit F-1*

(Dollars In Thousands)

	of Ir C	eposits nsurance arriers Fund	the	inistrative office of e Courts ust Fund	Total
Assets					
Cash and cash equivalents	\$	108	\$	178,588	\$ 178,696
Investments:					
Certificates of deposit		-		49,527	49,527
Securities lending collateral		10		-	10
Interest receivable		1		-	1
Sureties		966,665		-	966,665
Total Assets		966,784		228,115	1,194,899
Liabilities					
Obligations under securities lending		10		<u>-</u>	 10
Net Position Restricted for:					
Individuals, organizations, and other governments		966,774		228,115	 1,194,889
Total Net Position	\$	966,774	\$	228,115	\$ 1,194,889

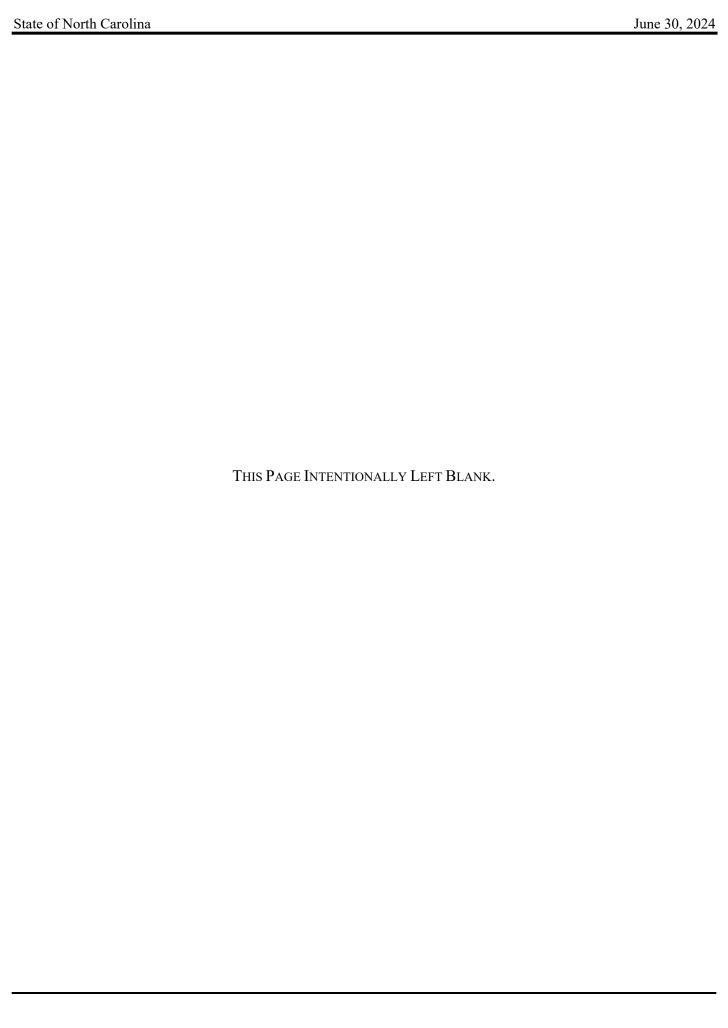
COMBINING STATEMENT OF CHANGES IN FIDUCIARY NET POSITION PRIVATE PURPOSE TRUST FUNDS


For the Fiscal Year Ended June 30, 2024

Exhibit F-2

(Dollars In Thousands))
------------------------	---

	of I	eposits Insurance Carriers Fund	th	ninistrative Office of e Courts ust Fund	Total
Additions					
Contributions:					
Trustee deposits	\$	123,624	\$	179,537	\$ 303,161
Investment Income:					
Investment earnings		4		180	184
Net investment income		4		180	 184
Total Additions		123,628		179,717	303,345
Deductions					
Payments in accordance with trust arrangements		17,035		161,652	178,687
Change in net position		106,593		18,065	 124,658
Net position — July 1, as previously reported		860,181		210,050	1,070,231
Net position — June 30	\$	966,774	\$	228,115	\$ 1,194,889





CUSTODIAL FUNDS

Custodial funds account for and report resources held by the State in a purely custodial capacity for individuals, private organizations, or other governments.

The following activities are included in the custodial funds:

External Equity Index Investment Account
External Investment Pool
External Bond Index Investment Pool
Local Sales Tax Collections
Clerks of Court
Insurers in Receivership
Vehicle Property Tax Collections
Swain County Settlement
Local Fiscal Recovery
Departmental Funds

COMBINING STATEMENT OF FIDUCIARY NET POSITION CUSTODIAL FUNDS

June 30, 2024

(Dollars In Thousands)

	External Investment Pools and Investment Account									
	External Equity Index Investment Account			External Investment Pool	Index I	rnal Bond Investment Pool	Total External Investment Poo and Investmen Account			
Assets				10.010				10.010		
Cash and cash equivalents	\$	-	\$	13,843	\$	-	\$	13,843		
Investments:										
Corporate bonds		-		-		-		-		
Corporate stocks		-		-		-		-		
Certificates of deposit						-		-		
State Treasurer investment pool		723,205		716,681		460,832		1,900,718		
Securities lending collateral		423		58,715		-		59,138		
Receivables:										
Taxes receivable		-		-		-		=		
Accounts receivable		-		-		-		-		
Intergovernmental receivable		-		-		-				
Interest receivable		-		5,934		-		5,934		
Due from other funds		-		-		-		-		
Sureties		-		-		-		-		
Capital assets-nondepreciable		-				-				
Total Assets	\$	723,628	\$	795,173	\$	460,832	\$	1,979,633		
Liabilities										
Accounts payable and accrued liabilities:										
Accounts payable	\$	-	\$	636	\$	-	\$	636		
Intergovernmental payable		-		-		-		-		
Obligations under securities lending		423		58,715		-		59,138		
Obligations under reverse repurchase agreements		-		-		-		-		
Deposits payable		-		-		-		-		
Funds held for others		-		-		-		-		
Total Liabilities	\$	423	\$	59,351	\$	-	\$	59,774		
Net Position										
Restricted for:										
Pool participants		_		735,822		460,832		1,196,654		
Individuals, organizations, and other governments		723,205				-		723,205		
Total Net Position	\$	723,205	\$	735,822	\$	460,832	\$	1,919,859		

Exhibit F-3

			Other Custo	odia	al Funds							
ocal Sales Tax Collections	Clerks of Court	Insurers in Receivership	 Vehicle Property Tax Collections		vain County Settlement		Local Fiscal Recovery	 Departmental Funds	•	Total Other Custodial Funds	To	otal Custodial Funds
\$ 927,105	\$ 256,492	\$ 370,118	\$ 112,785	\$	55,338	9	\$ 460	\$ 48,009	\$	1,770,307	\$	1,784,150
-	-	765,177	-		-		-	-		765,177		765,177
-	-	914	-		-		-	-		914		914
-	-	-	-		-		-	400		400		400
-	-	-	-		-		-	-		-		1,900,718
-	-	-	9,323		-		43	1,668		11,034		70,172
291,300	-	-	-		-		-	-		291,300		291,300
-	311	181,360	-		-		-	773		182,444		182,444
-	-	-	2		-		-	-		2		2
-	-	5,749	-		205		2	37		5,993		11,927
28,749	-	-	-		-		-	-		28,749		28,749
-	15,307	-	-		-		-	-		15,307		15,307
-	-	3,258	-		-		-	-		3,258		3,258
\$ 1,247,154	\$ 272,110	\$ 1,326,576	\$ 122,110	\$	55,543	\$	\$ 505	\$ 50,887	\$	3,074,885	\$	5,054,518
\$ -	\$ -	\$ -	\$ -	\$	-	\$	-	\$ 1,007	\$	1,007	\$	1,643
1,247,154	2,745	-	112,495		-		-	317		1,362,711		1,362,711
-	-	-	9,323		-		43	1,668		11,034		70,172
-	-	-	-		-		-	2		2		2
-	-	-	-		-		-	249		249		249
-	 106,692		-		-		-	1,673		108,365		108,365
\$ 1,247,154	\$ 109,437	\$ -	\$ 121,818	\$	-	\$	\$ 43	\$ 4,916	\$	1,483,368	\$	1,543,142
-	-	-	-		-		-	-		-		1,196,654
-	162,673	1,326,576	292		55,543		462	45,971		1,591,517		2,314,722
\$ 	\$ 162,673	\$ 1,326,576	\$ 292	\$	55,543	9	\$ 462	\$ 45,971	\$	1,591,517	\$	3,511,376

COMBINING STATEMENT OF CHANGES IN FIDUCIARY NET POSITION CUSTODIAL FUNDS

For the Fiscal Year Ended June 30, 2024

(Dollars In Thousands)

	External Investment Pools and Investment Account									
	External Equity Index Investment Account			External estment Pool		ernal Bond x Investment Pool	Inve	tal External stment Pools I Investment Account		
Additions										
Investment Income:										
Investment earnings (loss)	\$	122,829	\$	35,459	\$	7,927	\$	166,215		
Less investment expenses		(166)		(1,531)		(86)		(1,783)		
Net investment income (loss)		122,663		33,928		7,841		164,432		
Pool share transactions:										
Reinvestment of distributions		122,663		33,928		7,841		164,432		
Net share purchases/(redemptions)		(67,079)		(277,499)		204,217		(140,361)		
Net pool share transactions		55,584		(243,571)		212,058		24,071		
Property tax collections for local governments		-		_		-		-		
Sales and use tax collections for local governments		-		-		-		=		
Participant deposits		-		-		-		-		
Child support deposits		-		-		-		-		
Other additions:										
Sales and services		_		_		-		_		
Total Additions		178,247		(209,643)		219,899		188,503		
Deductions								_		
Distributions paid and payable		122,663		33,928		7,841		164,432		
Payments of property tax to local governments		-		, -		-		, =		
Payments of sales and use tax to local governments		-		-		-		-		
Payments in accordance with custodial arrangements		-		-		-		-		
Payments in accordance with child support agreements		-		-		-		-		
Payments of refunds to grantors		-		-		-		-		
Administrative expenses		-		-		-		-		
Total deductions		122,663		33,928		7,841		164,432		
Change in net position	·	55,584		(243,571)		212,058		24,071		
Net position — July 1, as previously reported		667,621		979,393		248,774		1,895,788		
Net position — June 30	\$	723,205	\$	735,822	\$	460,832	\$	1,919,859		

Exhibit F-4

			Other Cus	stodial Funds				_	
Local Sales Tax Collections	Clerks of Court			Swain County Settlement	Local Fiscal Recovery	Departmental Funds	Total Other Custodial Funds	Total Custodial Funds	
\$ -	\$ -	\$ -	\$ 162 (162)	\$ 2,231	20 (1)	\$ 310 (30)	\$ 2,723 (193)	\$ 168,938 (1,976)	
-	-	-	-	2,231	19	280	2,530	166,962	
-	-	- - -	- -	- - -	-	-	- - -	164,432 (140,361) 24,071	
5,561,797 - -	580,734	1,830,534 -	1,296,471 - -	- - - -	- - 27 -	109,756 683,547	1,296,471 5,561,797 2,521,051 683,547	1,296,471 5,561,797 2,521,051 683,547	
						103	103	103	
5,561,797	580,734	1,830,534	1,296,471	2,231	46	793,686	10,065,499	10,254,002	
- - 	- -	-	- 1,296,393	-	-	-	1,296,393	164,432 1,296,393	
5,561,797	608,903	679,863	-	-	-	108,507	5,561,797 1,397,273	5,561,797	
-	000,903	079,003	_	-	-	688,721	688,721	1,397,273 688,721	
_	_	_	_	_	27	000,721	27	27	
_	_	_	-	-	-	930	930	930	
5,561,797	608,903	679,863	1,296,393		27	798,158	8,945,141	9,109,573	
-	(28,169)		78	2,231	19	(4,472)	1,120,358	1,144,429	
-	190,842		214	53,312	443	50,443	471,159	2,366,947	
\$ -	\$ 162,673	\$ 1,326,576	\$ 292	\$ 55,543	\$ 462	\$ 45,971	\$ 1,591,517	\$ 3,511,376	